Martsolf Architecture January 18, 2024 Addendum #2 – Martsolf Architecture Project No. 2307 St Jude Catholic Church Parish Hall Remodel & Connector Mansfield, Texas

This addendum modifies the Plans and Specifications dated December 20, 2023

General Notes:

1. None

Project Manual:

1. None

Drawings:

Architectural

- 1. Revise Sheet A4.1.
- 2. Revise Sheet A5.2.
- 3. Revise Sheet A8.1.

<u>Civil</u>

1. No revisions.

Structural

1. No revisions

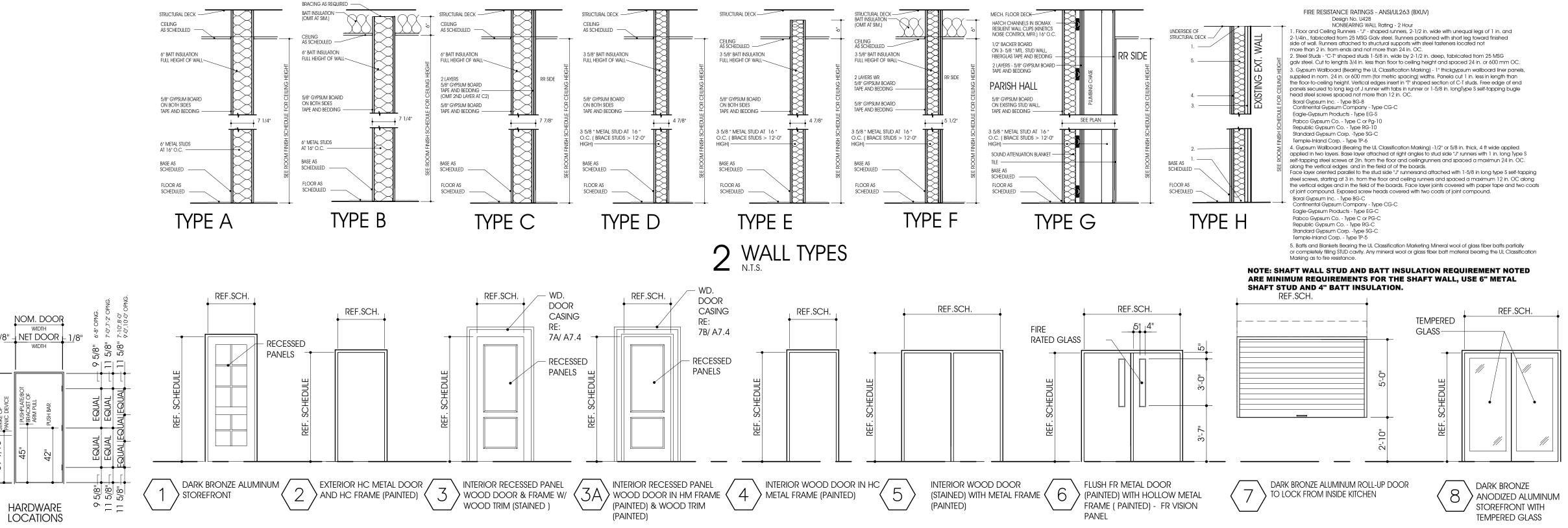
MEP

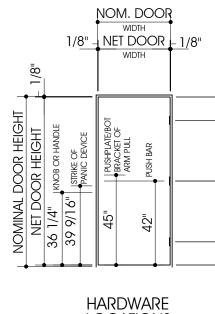
- 1. Sheet E2.1, New Track Lights in Parish Hall Note #7, instead of a new circuit back to the panel board, tie lights into circuits at existing theatrical lights circuits near 45 degree ridge beam, removing existing lights at that location.
- 2. Sheet E6.2, Revise light fixture type "B" in the Parish Hall to WAC Lighting, PD-33743-BK.
- 3. Sheet P0.3, RD,OFD are to be provided by the plumber instead of the roofing contractor.

<u>Fire</u>

1. No Revisions

End of Addendum #2





DOOR SCHEDULE											
REVISION MARKS	DOOR MARK	TYPE	Fire Rated- Min.	SIZE	REMARKS						
$\overline{)}$	101A	1		3'-0" x 8'-0"	- (3)						
	101B	1		3'-0" x 8'-0"	3.)						
$\overline{\Lambda}$	101C	1		3'-0" x 8'-0"	(3.)						
$\widehat{\Lambda}$	101D	1		3'-0" x 8'-0"	(3.)						
$\overline{\Lambda}$	101E	6	90 MIN	PR. 3'-0" x 8'-0"	3.)						
$\overline{1}$	101F	6	90 MIN	PR. 3'-0" x 7'-0"	3.)						
· 、	102	3		3'-0" x 8'-0"							
	103	3		3'-0" x 8'-0"							
	104	3		3'-0" x 8'-0"							
	105	3		3'-0" x 8'-0"							
	107A	4		3'-0" x 8'-0"							
	107B	7		9'-0" x 5'-0"							
	107C	7		5'-0" x 5'-0"							
	107D	7		3'-0" x 5'-0"							
	108A	4		3'-0" x 7'-0"							
	108B	4		3'-6" x 7'-0"							
\bigwedge	109	2		3'-6" x 7'-0"	(3.)						
<u>/ \</u>	110	4		3'-0" x 7'-0"							
	111	2		3'-0" x 7'-0"							
	113A	3		3'-0" x 8'-0"							
	113B			16'-8" x 10'-0"	2.						
\bigwedge	114A	3A		3'-6" x 8'-0"	3.						
	114B	3A		PR. 3'-0" x 8'-0"							
$\sqrt{1}$	114C	1		PR. 3'-0" x 8'-0"	- (3.)						
	116A	3A		PR. 3'-0" x 8'-0"							
	116B	3A		PR. 3'-0" x 8'-0"							
	118	4		3'-0" x 7'-0"							
	119	4		3'-0" x 7'-0"							
	121	4		3'-0" x 7'-0"							
	122	4		PR. 3'-0" x 7'-0"							
	123	4		PR. 3'-0" x 7'-0"							
\bigwedge	124A	1		3'-0" x 8'-0"	(3.)						
\uparrow	124B	1		3'-0" x 8'-0"	(3.)						
- 1 \	1210										

NUMBERED NOTES:

1. ONE LEAF WITH AUTOMATIC HOLD-OPENS TIED TO FIRE ALARM

SYSTEM. 2. PAIRED PANEL OPERABLE PARTITION.

······



ROOM FINISH SCHEDULE															
			FL.	BASE			WALLS				CLG.				
	BER				N	E	S	W	N	E	S	W			
	NUMBER			INISH	IN.	Z	N.	Z	IN.	IN.	Z	Ä	Ż		
ROOM FINISH SCHEDULE LEGEND	ΝO		REV.	OLOR/FINISH	COLOR/FIN	COLOR/FIN.	OLOR/FIN.	COLOR/FIN	COLOR/FIN	OLOR/FIN	COLOR/FIN.	olor/FIN.	COLOR/FIN	HEIGHT	NUMBERED
FLOORS	02 V	ROOM NAME		Û			0			U		Ŭ	-		NOTES
CP-1 CARPET TILE, 24" X 24"	101	CONNECTOR		PC	WD-1	WD-1	WD-1	WD-1	GB	GB	GB	GB	GB	VARIES	
LVT-1 LUXURY VINYL TILE	102	CLOSET	2	PC	RB	RB	RB	(RB)	GB	GB	GB	GB	LI-1	9'-0"	
PC POLISHED CONCRETE	103	FIRE PROTECTION		PC	RB	RB	RB	RB	GB	GB	GB	GB	LI-1	12'-0"	
SC SEALED CONCRETE T-1 TERRAZZO TILE, 24" X 24"	104	CLOSET	2	PC	RB	RB	RB	RB	GB	GB	GB	GB	GB	9'-0"	
WOOD $\frac{3}{4}$ " X 6 T&G RED OAK (STAINED)	105	CLOSET	2	PC	RB	RB	RB	RB	GB	GB	GB	GB	GB	9'-0"	
BASE	106	HALL													
CT-1 CERAMIC TILE RB RUBBER BASE	107	KITCHEN		LVT	CI-1	CI-1	CI-1	CI-1	GB/CT-1	GB/CT-1	GB/CT-1	GB/CT-1	LI-1	10'-0"	
T-1 TERRAZZO TILE - SEE ELEVATIONS FOR HEIGHT	108	PANTRY		LVT	RB	RB	RB	RB	GB	GB	GB	GB/CT-1	LI-1	10'-0"	1.
WD-1 WOOD BASE - SEE A8.1 FOR LOCATIONS	109	FOYER		LVT	RB	RB	RB	RB	GB	GB	GB	GB	GB	10'-0"	
WD-2 WOOD BASE - SEE A8.1 FOR LOCATIONS															
WALLS	110	TOILET		T-1	T-1	T-1	T-1	T-1	T-1	Ţ-1	T-1	Ţ-1	GB	9'-0"	
CT-1 GLAZED CERAMIC TILE, 4" X 12", 48" TALL WAINSCOT WITH METAL CAP, PAINTED GYPSUM BOARD ABOVE	111	STORAGE		SC	RB	RB	RB	RB	GB	GB	GB	GB	GB	9'-0"	
GB PAINTED GYPSUM BOARD	112	INDOOR TERRACE		PC	WD-1		WD-1		GB		GB		GB	11'6"	
T-1 TERRAZZO TILE, 24" X 24" - SEE ELEVATIONS FOR HEIGHT	113	MEETING		PC	WD-1	WD-1	WD-1	WD-1	GB	GB	GB	GB	GB	11'6"	
CEILINGS ES PAINTED EXPOSED STRUCTURE	114	Parish Hall		CP-1	WD-2	WD-2	WD-2	WD-2	GB	GB	GB	GB	EXISTING	VARIES	2.
GB PAINTED GYPSUM BOARD	115	PLATFORM		WOOD	WD-1	WD-1			GB	GB			GB	VARIES	
LI-1 2X2 LAY-IN ACOUSTICAL TILE	116	ВАСК		LVT	RB	RB	RB	RB						EXISTING	
LI-2 2X2 LAY-IN VINYL FACED TILE NUMBERED FINISH NOTES:	117	HALL		LVT	RB	RB	RB	RB						EXISTING	
	118	WOMEN		T-1	T-1	T-1	T-1	T-1	T-1	T-1	T-1	T-1	GB	EXISTING	
 SEE INTERIOR ELEVATIONS FOR CERAMIC TILE WAINCOT LOCATION PAINT ALL NEW SHEETROCK WALLS AND EXISTING BRICK WALLS TO MATCH SHEETROCK COLOR. 	119	ELECTRICAL		T-1	T-1	T-1	T-1	T-1	GB	GB	GB	GB	GB	EXISTING	
MAICH SHEETROCK COLOR.	120	FOYER		T-1	WD-1	WD-1	WD-1	WD-1	GB	GB	GB	GB	GB	EXISTING	
		MEN		T-1	 T-1	T-1	T-1	T-1	T-1	T-1	T-1	T-1	GB	EXISTING	
	122	STORAGE		CP-1	RB	RB	RB	RB	GB	GB	GB	GB	EXISTING	EXISTING	
	123	STORAGE		CP-1	RB	RB	RB	RB	GB	GB	GB	GB	EXISTING	EXISTING	
	124	FOYER		PC	WD-1	WD-1	WD-1	WD-1	GB	GB	GB	GB	GB	VARIES	SEE WALL SECTIONS

ARCHITECTURE SCOTT MARTSOLF - ARCHITECT

815 Daggett Avenue Fort Worth, Texas 76104 Phone: (817) 820-0005

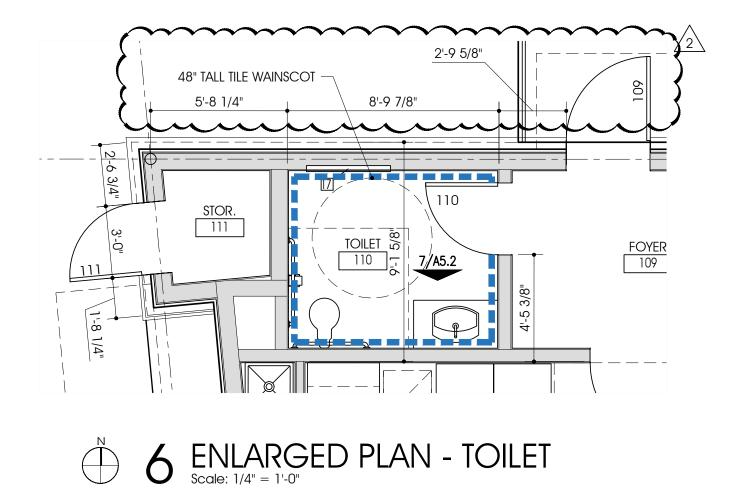


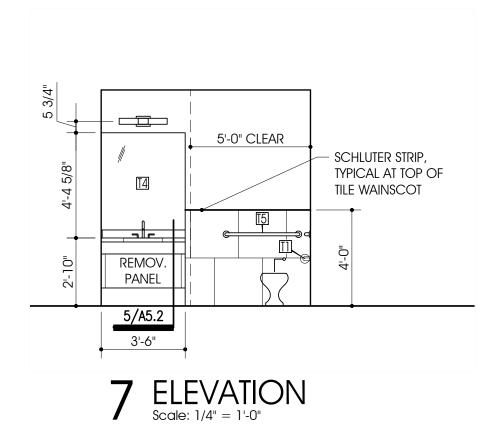
500 E DALLAS ST. MANSFIELD, TX 76063

1/15/24 ADDENDUM #1 2 1/18/24 ADDENDUM #2

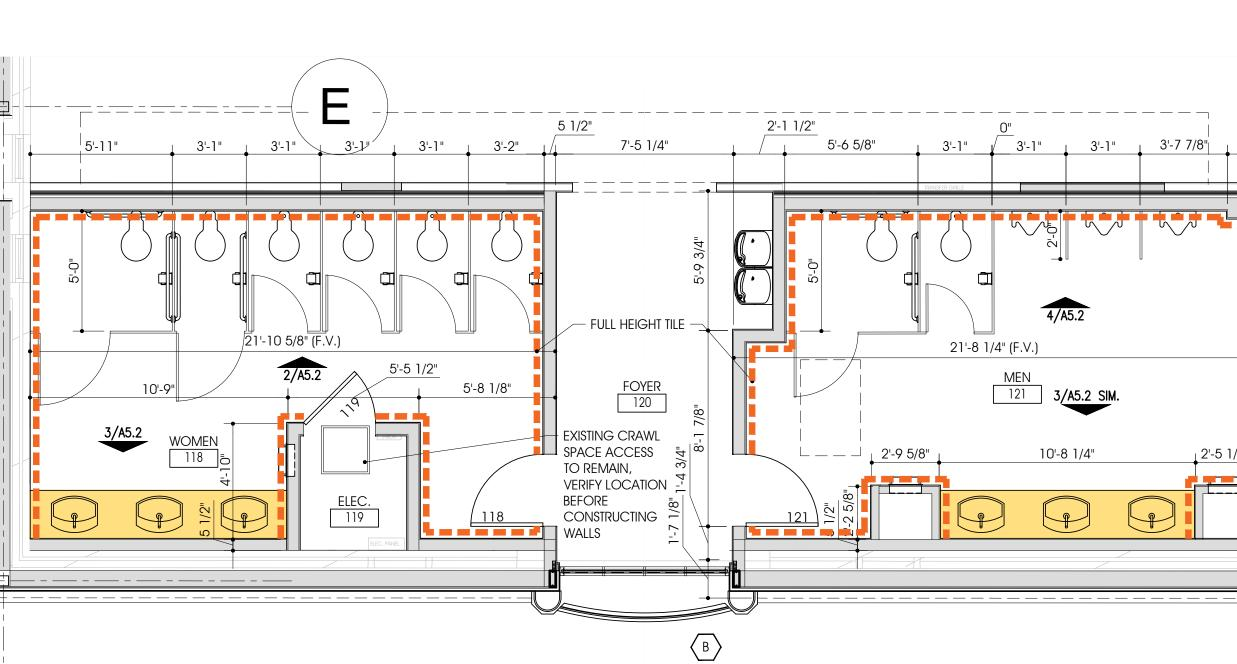
PERMIT SET

Drawing Title: ROOM FINISH SCHEDULE, DOOR TYPES Date: Project No. 1/12/2024 2307 Sheet No. A4.



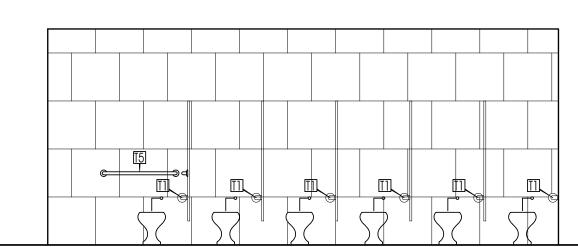


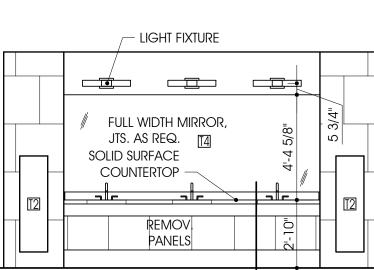
ENLARGED PLAN - RESTROOM AREA \bigcirc

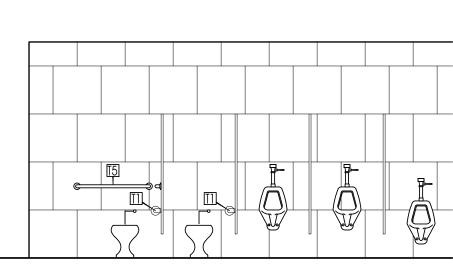


2 ELEVATION Scale: 1/4" = 1'-0"



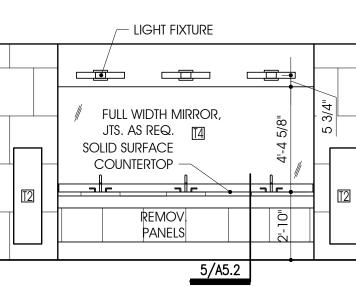


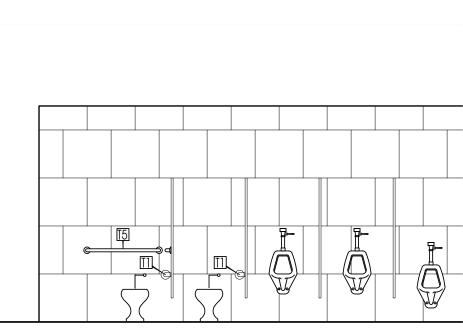




T6 NOT USED

NOTES:





T1 AMERICAN SPECIALTIES TOILET TISSUE HOLDER MODEL # 0715 T4

DISPOSALS, TOILET PARTITIONS, AND SINK COUNTERS.

- T2 AMERICAN SPECIALTIES TOWEL DISPENSER MODEL # 0469

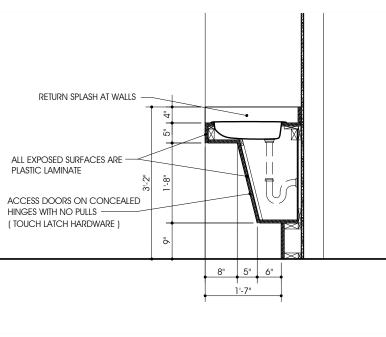
- MIRROR 46" TALL BY FULL WALL WIDTH (SEE ELEVATION)
- AMERICAN SPECIALTIES GRAB BAR MODEL #3800 (SEE PLAN FOR LENGTH). T5

TOILET ACCESSORIES SCHEDULE

1. FIELD VERIFY DIMENSIONS FOR CABINETS AND VANITY PRIOR TO FABRICATION.

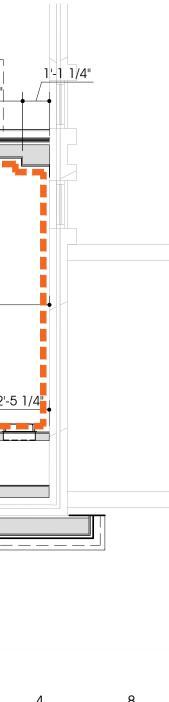
2. PROVIDE 14 GAUGE SHEET METAL BLOCKING FOR GRAB BARS NAPKIN

17 KOALA KARE BABY CHANGING STATION KB310-SSRE, RECESSED STAINLESS STEEL



5 SECTION Scale: 1/2" = 1'-0"





SHEET LEGEND

1. FINISH SCHEDULE LOCATED ON SHEET A4.1 2. DOOR SCHEDULE LOCATED ON SHEET A4.1 3. WINDOW TYPES LOCATED ON SHEET A4.2 4. WALL TYPES LOCATED ON SHEET A4.1, WALL TYPE IS "A" UNLESS NOTED OTHERWISE. F.E.C. = FIRE EXTINGUISHER CABINET D.S. = DOWNSPOUT





500 E DALLAS ST. MANSFIELD, TX 76063

2 1/18/24 ADDENDUM #2

PERMIT SET

Drawing Title: ENLARGED PLANS

Project No.

2307

Date: 1/12/2024

Sheet No.



